

Liquified Petroleum Gas Generators

60 kVA / 48 kW Prime Rated **LPG** RANGE



Model: JEG60C-LPG





v19.05

Cummins	Alternator	Phase	Туре	Model Number
6BT5.9	UCI224E	Three	Open	JEG60C-LPG

RATINGS	PRIME POWER (PRP)		STANDBY POWER (ESP)			
Voltage	kVA	kWe	Amps	kVA	kWe	Amps
380/220	60	48	91	66	52	100
400/230	60	48	86	66	52	95
415/240	60	48	83	66	52	9
440/254	n/a	n/a	n/a	n/a	n/a	n/a

Power Definition

Prime Power (PRP) is the power continuously available at variable load in lieu of mains power. An overload of 10% is permitted for one hour in every 12 hours of operation.

Standby Power (ESP) is the maximum output available for up to a maximum of 500 hours per year. No overload is permitted.

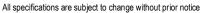
Standard Conditions: air inlet temperature of 40°C, barometric pressure of 100 kPA (110 m.a.s.l.) relative humidity of 30%. **Note:** All ratings data based on operation under ISO 8528-1 and ISO 3046-1. The above ratings may be subject to deration at different ambient temperatures or site altitude conditions.

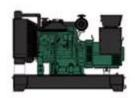


Scope of Supply

- Water cooled Cummins engine at 1500rpm
- Single bearing Stamford alternator
- Set mounted Radiator
- Coolant expansion bottle
- Fully guarded engine-driven fan
- Gas Train with AGA approved componentry
- Heavy duty rubber anti-vibration mounts
- 24V starter batteries, tray and connecting cables
- Battery Charger and Battery Isolator switch
- · Spin on Oil filters and dry type Air filter
- Automatic Mains Failure controller with protections
- Main line circuit breaker
- Emergency Stop button
- Industrial silencer
- Factory Test Certificate
- Pre-delivery service
- Operation Manual

Dimensions and Weight			
Length	(L) 2250 mm		
Width	(W) 820 mm		
Height	(H) 1500 mm		
Dry Weight	1100 kg		









ENGINE & COOLING TECHNICAL DATA CUMMINS 6BT5.9

	DESCRIPTION	VALUE	UNITS	
GENERAL	Engine Speed	1500	rpm	
	Number of Cylinders	6	Inline	
	Aspiration	Turboo	charged	
NE	Engine Base Output @ Prime Rating	86	kW	
GE	Bore / Stroke	102 / 120	mm	
	Displacement	5.9	litres	
	Governor	Mech	anical	
L	Gas Type	Natural		
FUEL	Methane Content	>75%	CH4	
ш	Gas Consumption at 100% Power	6.128	Nm³/hr	
	Maximum Air Intake Restriction (Clean Filter)	2.48	kPa	
AIR	Maximum Air Intake Restriction (Contaminated Filter)	6.21	kPa	
₹	Engine Air Intake Flow	108	litres/sec	
	Engine Air Exhaust Flow	280	litres/sec	
ЕХН	Exhaust Gas Flow	2	L/sec	
	Exhaust Gas Temperature	565	°C	
_	Maximum Exhaust Back Pressure	10.1	kPa	
פ	Lube Oil Temperature	121	°C	
COOLING	Maximum Coolant Temperature	104	°C	
00	Heat rejection to Exhaust	55	kW	
Ō	Heat rejection to Atmosphere from Engine (Generator)	n/a	kW	
OIL	Total Oil Capacity	12.3	litres	
	Typical Oil Consumption	<1.6	g/kWh	
_	Recommended Oil		V / 40CF4	
()	Electrical System Voltage	24	V	
ELEC	Battery Type	SLA		
Ш	Battery Capacity CCA	400	А	

ALTERNATOR TECHNICAL DATA STAMFORD UCI224E

	DESCRIPTION	VALUE		
	Operating Temperature	40 °C		
	Coupling	Direct		
	Number of Bearings	Single		
Ļ	Phase / Poles	3 Phase / 4 Pole / Winding 311		
ER∕	Power Factor	Cos φ = 0.8		
GENERAL	Excitation	Self Excited		
	Insulation System	Class H		
	AVR Type	PMG		
	Voltage Regulation	± 1%		



CONTROLLER OPTIONS

DEEP SEA ELECTRONICS



AUTO START CONTROL MODULE

The DSE4510 is an Auto Start Control Module suitable for a wide variety of single genset applications. Whilst maintaining functions included within higher end controllers, such as generator or load power monitoring, this compact controller provides the user with the ultimate size to feature ratio. Monitoring engine speed, oil pressure, coolant temperature, frequency, voltage, current, power and fuel level, the modules will give comprehensive engine and alternator protection.

DSE6120





The DSE6120 is an Auto Mains (Utility) Failure Control Module suitable for a wide variety of single genset applications. Monitoring engine speed, oil pressure, coolant temperature, frequency, voltage, current, power and fuel level, the modules will give comprehensive engine and alternator protection.

DSE7420

AUTO MAINS FAILURE CONTROL MODULE



The DSE7420 is an Auto Mains (Utility) Failure Control Module suitable for a wide variety of single, diesel or gas generator set applications. Monitoring an extensive number of engine parameters, the module displays warnings, shutdowns and engine status information on the back-lit LCD screen, illuminated LEDs, remote PC, audible alarm and via email alerts (utilising optional DSE890 3G Gateway). The DSE7420 can monitor the mains (utility) supply and includes USB, RS232, RS485 & Ethernet ports as well as dedicated terminals for system expansion. the module is compatible with electronic (CAN) and non-electronic (magnetic pick-up/alternator sensing) engines and offers a comprehensive number of flexible inputs, outputs and extensive engine protections so the system can be easily adapted to meet the most demanding industry requirements.

DSE8610

AMF/ SYNCHRONISING / LOAD SHARE / SET TO SET



The DSE8610 is an easy to use multi-generator loadshare system, designed to synchronise up to 32 generators including electronic and non-electronic engines. The DSE8610 monitors the generator and indicates operational status and fault conditions, automatically starting or stopping the engine on load demand or fault condition.

DSE8620

AMF/ SYNCHRONISING / LOAD SHARE / SET TO MAINS



The DSE8620 is an Auto Mains (Utility) Failure Control Module suitable for paralleling single gensets (diesel or gas) with the mains (utility) supply. The module will automatically start the generator on detection of a mains failure, and will control the switchover from and back to the mains (utility) supply, offering an uninterrupted return. The modules synchronising functions include automatic synchronising with built-in synchroscope and closing onto dead bus. Direct and flexible outputs from the module are provided to allow connection to the most commonly used speed governors and automatic voltage regulators (AVRs).

All specifications are subject to change without prior notice





REMOTE MONITORING

JUBILEE WN RANGE

The DSEWebNet Gateway Modules are used in conjunction with supported DSE controllers to provide monitoring and communications data via the DSEWebNet® advanced communications system.

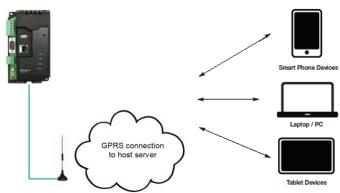
Gateway modules available are the DSE890 (3G/GSM/GPS/Ethernet), DSE891 (Ethernet only) and DSE892 (SNMP). The Gateway communicates to the connected DSE controller(s), monitoring the instrumentation and operating state. When this data changes, the new data is logged in the internal memory. At regular intervals the logged data is transmitted to the DSE host server.

The DSE host server is then integrated into the DSEWebNet® which can be accessed via an internet connected device and web browser to allow remote monitoring and control of multiple DSE controllers around the globe.

GSM, GPS and GSM/GPS antenna's are available as accessories.







AUTOMATIC TRANSFER SWITCHES

JUBILEE JTS RANGE

Jubilee Transfer Switches combine reliability and flexibility in a small, economical package for transferring loads between a utility and a generator set, or between two generators.

Jubilee Transfer Switches and the control mechanisms are mounted in a key-locking enclosure. Enclosures meet IEC 60947-6-1 standard. Our 100-400 Amp switches are front-connected.

The microprocessor control monitors the utility and the standby generator power. When utility power fails, or is unsatisfactory, the control starts the generator. When stable utility power returns, the switch automatically transfers the load back to the utility.

A variety of Transfer Switches are available to suit multiple applications. For more information, see our **JTS Range** brochure.



All specifications are subject to change without prior notice